HPE-4S2

PICO/PICOe 4 Slots Backplane with PCI Slots

Quick Installation Guide

Version 1.1

Nov. 10, 2006

1. Fan Connectors

The product provides fan connector, This connectors can supply 12V/500mA to the cooling fan.

FAN1: CPU Fan Connector

PIN NO.	DESCRIPTION
1	Ground
2	+12V
3	NC



2. Backplane to Mainboard ATX Power Control Connector

Power source from Backplane with ATX Connector

• ATXCTL1 : Backplane to Mainboard Connector

PIN NO.	DESCRIPTION	
1	GND	
2	PS_ON#	
3	5VSB	

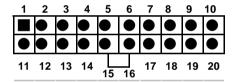


3. ATX Power Connectors

This connector supports Mainboard ATX power.

• ATXPWR1 : ATX Power Connector

PIN NO.	DESCRIPTION	PIN NO.	DESCRIPTION
1	+3.3V	11	+3.3V
2	+3.3V	12	-12V
3	GROUND	13	GROUND
4	+5V	14	PS_ON#
5	GROUND	15	GROUND
6	+5V	16	GROUND
7	GROUND	17	GROUND
8	PWR_ON	18	NC
9	+5VSB	19	+5V
10	+12V1	20	+5V

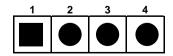


4. AT Power Connectors

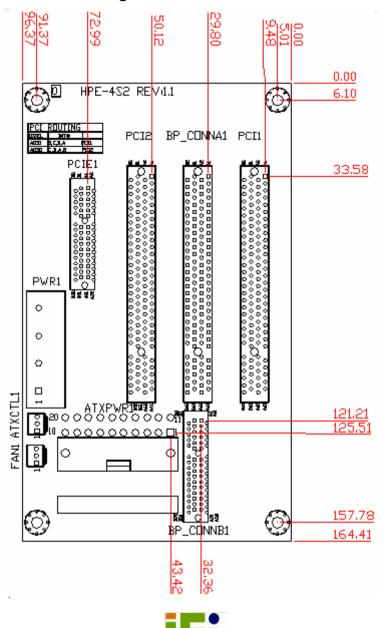
This connector supports Mainboard AT power.

• PWR1 : AT Power Connector

PIN NO3	DESCRIPTION	
1	+5V	
2	GROUND	
3	-12V	
4	+12V	



5. Mechanical drawing



©2006 Copyright by IEI Technology corp.
All rights reserved.